

## Ying Li International Real Estate Limited 2Q FY2015 Financial Results

## **Disclaimer**

This presentation may contain forward-looking statements that involve known and unknown risks, uncertainties, assumptions and other factors which may cause the actual results, performance or achievements of Ying Li or the Group, or industry results, to be materially different from any future results, performance or achievements expressed or implied by such forward-looking statements. Among the factors include but not limited to the Group's business and operating strategies, general industry and economic conditions, cost of capital and capital availability, competitive conditions, interest rate trends, availability of real estate properties, shift in customers demand, changes in operating expenses, environment risks, foreign exchange rates, government policies changes and the continued availability of financing in the amounts and the term necessary to support future business activities.

Ying Li expressly disclaims any obligation or undertaking to release publicly any updates or revisions to any forward-looking statement contained herein to reflect any changes in Ying Li's of the Group's expectations with regard thereto or any changes in events, conditions or circumstances on which any such statement is based, subject to compliance with all applicable laws and regulation and/or the rules of SGX-ST and/or any other regulatory or supervisory body.

Industry data, graphical representation and other information relating to the PRC, Chongqing and the property industry contained in this presentation have been compiled from various publicly available official and non-official sources generally believed to be reliable but not guaranteed. While Ying Li or the Group has taken reasonable steps to ensure that the information is extracted accurately and in its proper context, Ying Li or the Group advised no assurance as to the accuracy or completeness of such included information and should not be unduly relied upon.

This presentation may include pictures of artist's impressions on certain property projects and should not be perceive as the actual representative of the developed or to be developed properties.

The past performance of Ying Li is not necessarily indicative of the future performance of Ying Li.



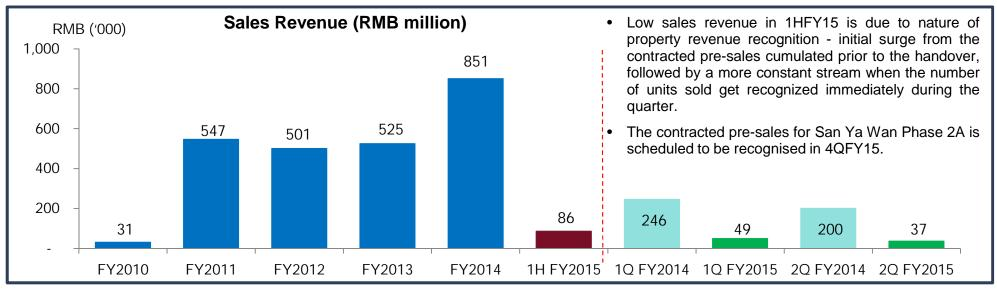
# 2Q 2015 versus 2Q 2014 Consolidated Statement of Comprehensive Income

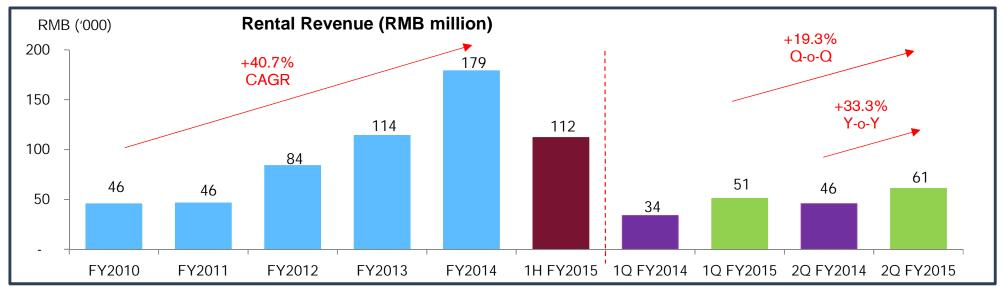
(RMB '000)	2Q FY2015	2Q FY2014	Change %
Revenue	97,822	246,336	(60.3)
Cost of Sales	(32,921)	(157,185)	(79.1)
Gross Profit	64,901	89,151	(27.2)
Other income	6,261	1,221	412.8
Selling expenses	(10,845)	(15,110)	(28.2)
Administrative expenses – Normal recurring	(17,072)	(12,361)	38.1
Administrative expenses – Share based payment	(2,911)	(2,216)	31.4
Finance costs	(27,815)	(35,835)	(22.4)
Profit before income tax	12,519	24,850	(49.6)
Taxation – Current	(3,732)	(10,722)	(65.2)
Taxation – Deferred	(239)	(375)	(36.3)
Profit for the period	8,548	13,753	(37.8)
Profit attributable to ordinary shareholders of the company	8,883	13,978	(36.5)

# 1H 2015 versus 1H 2014 Consolidated Statement of Comprehensive Income

(RMB '000)	1H FY2015	1H FY2014	Change %
Revenue	198,056	526,039	(62.3)
Cost of Sales	(77,987)	(328,311)	(76.2)
Gross Profit	120,069	197,728	(39.3)
Other income	21,179	2,228	850.6
Selling expenses	(25,023)	(28,532)	(12.3)
Administrative expenses – Normal recurring	(47,415)	(28,597)	65.8
Administrative expenses – Share based payment	(5,823)	(6,217)	(6.3)
Finance costs	(49,835)	(58,803)	(15.3)
Profit before income tax	13,152	77,807	(83.1)
Taxation - Current	(8,300)	(30,105)	(72.4)
Taxation – Deferred	2,691	(497)	n.m.
Profit for the period	7,543	47,205	(84.0)
Profit attributable to ordinary shareholders of the company	8,428	47,654	(82.3)

## Revenue





## **Statement of Financial Position**

(RMB '000)	As at 30 Jun 2015	As at 31 Dec 2014
Non-current assets		
Property, plant and equipment	60,604	60,052
Investment properties	3,968,631	3,968,486
Available for sale financial assets	559,000	500,000
Total non-current assets	4,588,235	4,528,538

Increase due to additional investment in Future Beijing Project

Current assets		
Development properties	4,118,738	3,701,852
Trade and other receivables	822,442	319,109
Cash and cash equivalents	1,312,526	965,136
Total current assets	6,253,706	4,986,097
Total assets	10,841,941	9,514,635

Increase attributable to progressive construction costs on the Ying Li International Electrical and Hardware Centre, Ying LI International Commercial Centre and San Ya Wan P2 projects

Increase mainly due to deposit for land tenders, prepayments and advanced payment to subcontractors.

## Statement of Financial Position (con't)

Total equity and liabilities	10,841,941	9,514,635	
Total equity	5,008,972	5,055,167	
Non-controlling interest	53,679	54,564	
Capital and reserves	4,955,293	5,000,603	Decrease mainly attributable to interest payment on Perpetual Convertible Securities
Total liabilities	5,832,969	4,459,468	
Total current liabilities	3,029,203	2,901,100	
Borrowings – secured	2,160,408	2,085,742	
Provision for taxation	158,815	160,792	from San Ya Wan Phase 2A
Trade and other payables	709,979	654,566	
Current liabilities			the construction of existing projects
Total non-current liabilities	2,803,766	1,558,368	Increase in borrowings mainly to fund
Borrowings – Secured	2,304,386	1,058,750	
Deferred taxation	499,380	499,618	
Non-current liabilities			
(RMB '000)	As at 30 Jun 2015	As at 30 Dec 2014	

## **Financial Ratio and Key Milestones**

#### **Financial Ratio**

	2Q FY2015	2Q FY2014	% Change
EPS (RMB per share)	0.003	0.006	(47.3)
	30 Jun 2015	31 Dec 2014	% Change

### **Key Milestones**

#### **Portfolio Highlights and Updates**

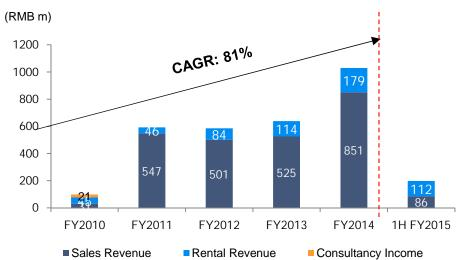
- San Ya Wan Phase 2A registered strong sales with more than 75% sold
- Completed Phase 1 land acquisition for Ying Li International Hardware and Electrical Centre ("IEC")
- Ying Li IFC retail mall and Ying Li International Plaza retail mall rebranded under Ying Li IMIX Park; forges greater synergy with strategic partner, China Everbright Limited
- On track to complete Ying Li International Commercial Centre ("ICC"); Pre-sales to commence in 4Q2015



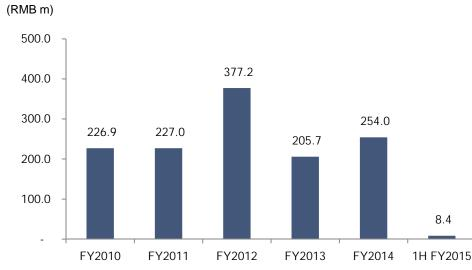
## **Financial Highlights**

## **Financial Highlights**

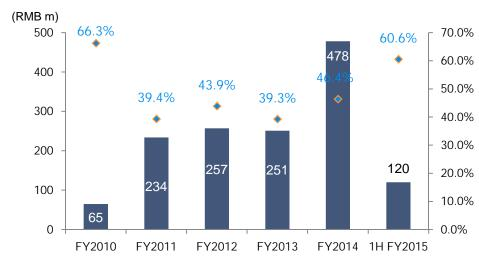
#### **Strong Revenue Growth**



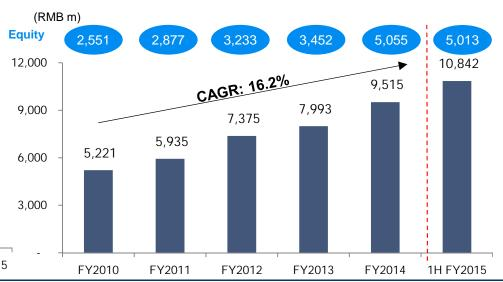
### **Profit Attributable to Ordinary Shareholders**



#### **Gross Profit and Gross Profit Margin**

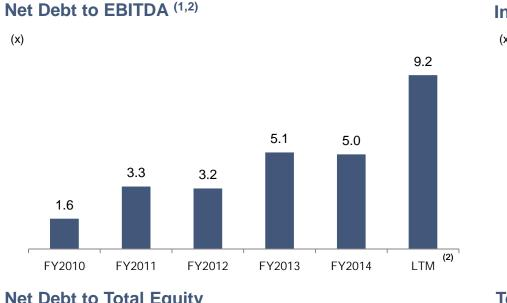


### **Growing Total Asset Base**

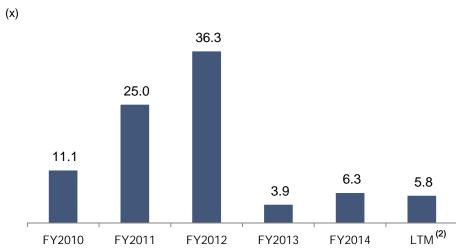


Source: Company financials.

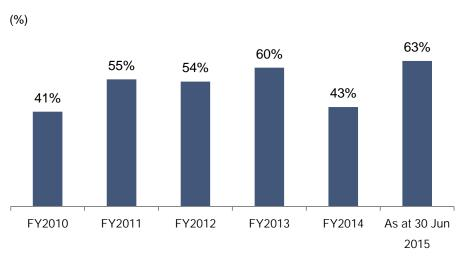
## **Financial Highlights**



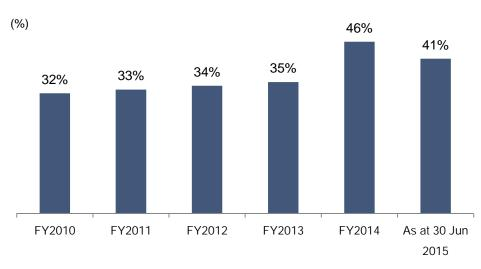
#### Interest Coverage<sup>(1,3)</sup>



### **Net Debt to Total Equity**



#### **Total Debt to Total Assets**



Source: Company financials.

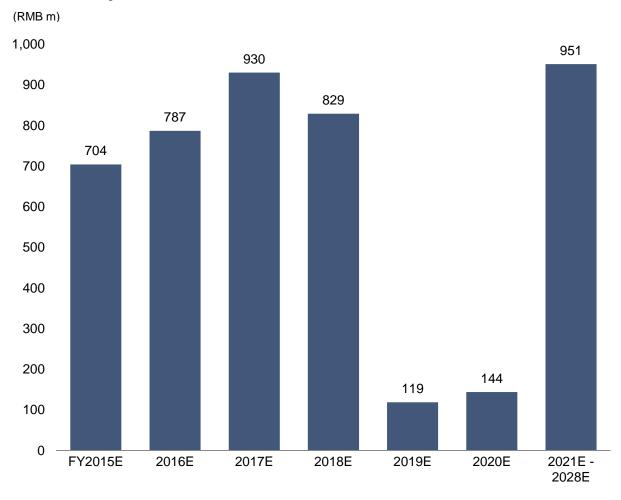
EBITDA derived from the summation of profit for the period (after tax), minority interest, depreciation and amortisation, tax and interest expense.

Derived using total debt as at 30 June 2015 and last twelve months ("LTM") EBITDA.

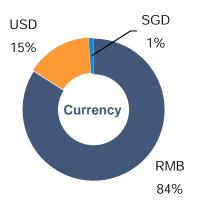
Derived using LTM EBITDA and LTM Interest Expenses.

## **Debt Maturity Profile**

### **Debt Maturity Profile as of 30 June 2015**(1)



#### Funding Mix as of 30 June 2015<sup>(1)</sup>



### Key Debt Metrics as of 30 June 2015<sup>(1)</sup>

- Total outstanding debt is RMB4.5 billion
- 41.2% LTV<sup>(2)</sup>
- Weighted average cost of debt: 7.31% per annum
- RMB1.3 billion in cash and cash equivalents

Source: Company information.

<sup>(1)</sup> Exchange rates of RMB 4.5846: S\$1 and RMB 6.2153: US\$1 were used in to convert all non RMB denominated loans into RMB.

<sup>(2)</sup> LTV calculated as total loans drawn as of 30 June 2015 divided by total asset value as of 30 June 2015.



## **Operational Review**

## Rebranding Malls: Ying Li IMIX Park JieFangbei

- ✓ Previously known as Ying Li International Financial Centre retail mall ("IFC Mall")
- ✓ Rebranding forges greater synergy with strategy partner, China Everbright Limted
- ✓ Rebranding includes changes in tenant mix, e.g. Introducing popular brands focusing on the younger and fashionable demographic
- ✓ Occupancy rate = 98.5 %







## Rebranding Malls: Ying Li IMIX Park Daping

- ✓ Previously known as Ying Li International Plaza retail mall ("Daping Mall")
- ✓ Rebranding includes minor structural improvement works and adjustments to tenant mix (e.g. introducing well-known restaurants to cater to increasing demand
- ✓ Occupancy rate = 76.3 %



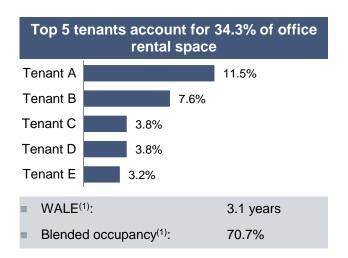




## **Balanced Portfolio with Diversified Quality Tenants'** Base; Recurring Income Provides Stability and Growth

#### **Selected Office Tenants**





#### **Selected Retail Tenants**

















王品台塑牛排Wang Steal





















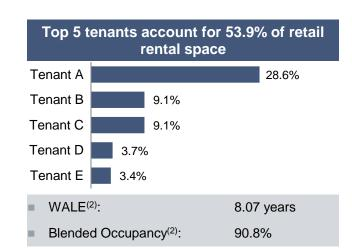








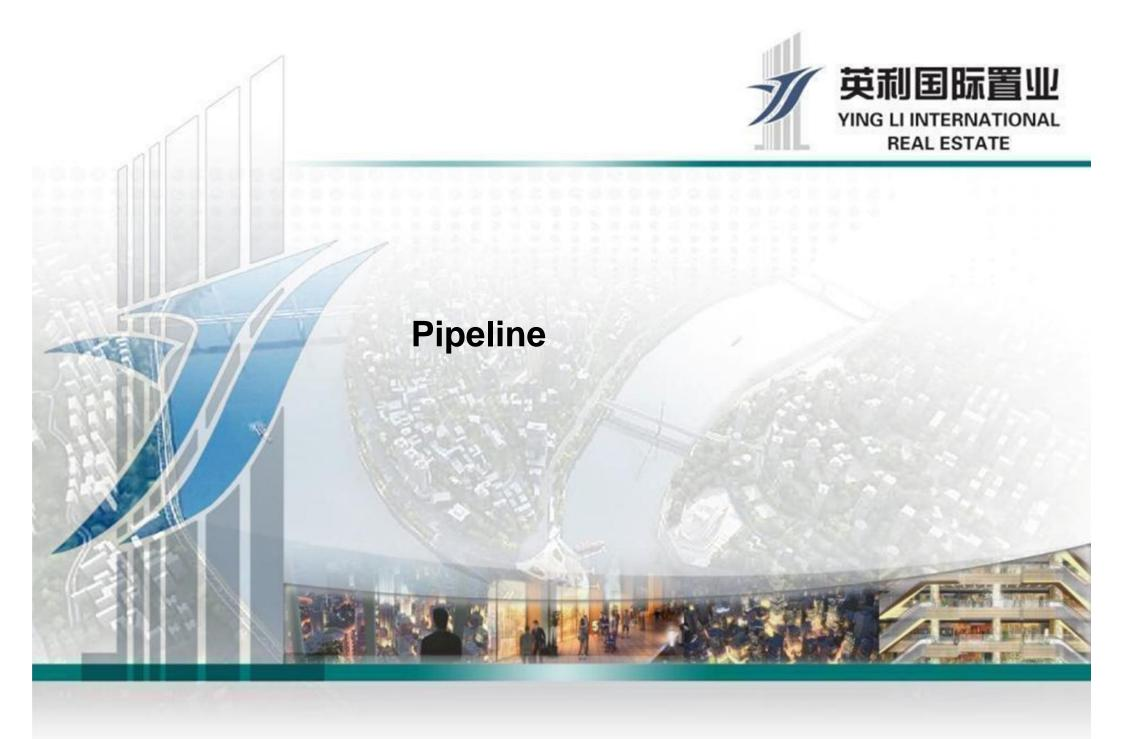




Source: Company information

<sup>(1)</sup> Weighted average lease expiry and occupancy of leased office area (Ying Li International Financial Centre and Ying Li International Plaza) as of 30 June 2015

<sup>(2)</sup> Weighted average lease expiry and occupancy of three developments (Future International, Ying Li IIMIX Park JFB and Ying Li IMIX Park Daping) with leased retail areas as of 30 June 2015



## (1) Pipeline: Future Beijing, Beijing Tongzhou





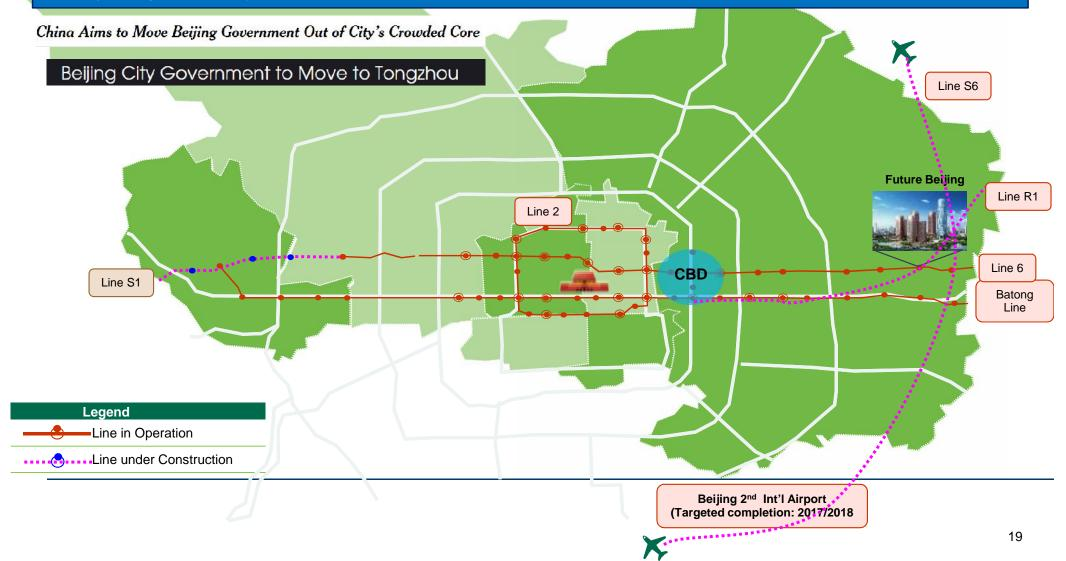


Туре	Mixed-use development with residential, office, retail
Land Area	~57,166 sqm
Investment Cost	RMB559 million
Total GFA	~750,000 sqm
Target Completion Date: Phase 1 (Residential) Phase 2 (Office) Phase 3 (Office & Retail)	2016 2019 2021
Target Pre-sales Date:	3Q2015 (Residential)


- 1st project that combines the mass rapid transit, round island underground tunnel, underground retail in one single location
- Core area to upcoming Universal Studio, Renmin University of China and an International healthcare/wellness city
- Ying Li has a Call option to acquire additional stake in the Investment

## Pipeline: Future Beijing, Beijing Tongzhou

- ✓ Located in southeast Beijing and considered the eastern gateway to the nation's capital
- ✓ Project has been incorporated in the Government's 12th five-year plan
- ✓ Easily accessible via two Beijing subway lines and 30 minutes to the CBD
- ✓ 16km to current Beijing Capital International Airport and approximately 45km to the future 2nd Beijing Airport (target to complete by 2017/2018)



# Beijing: China Aims to Move Beijing Government Out of City's Crowded Core by 2017



## (2) Pipeline: San Ya Wan Phase 2A Registered Strong Sales with More than 75% Sold

- ✓ Cumulative pre-sales to-date of approximately RMB259 million; targeted to hand over in 4QFY2015
- ✓ Garden-like residential community comprising quality apartments
- ✓ Targeted at the emerging middle class populations







Туре	Residential (High-rise and townhouse)
Land Area	73,300 sqm
Total GFA:	~275,000 sqm
Target Completion Date: Phase 2A Remaining Phases	2015 2016-2017
Target Pre-sales Date: Phase 2A Remaining Phases	October 2014 2015/2016
Cumulative contracted presales for Phase 2A:	RMB259 million

## Pipeline: San Ya Wan Phase 2A Registered Strong Sales with More than 75% Sold

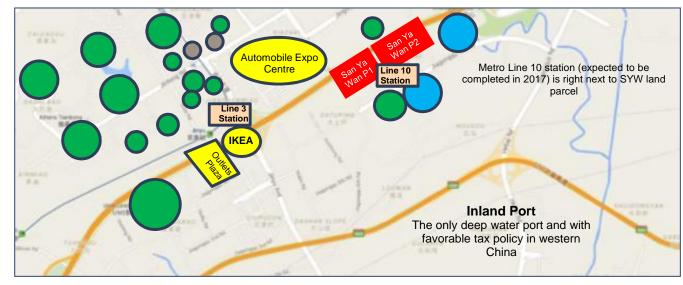
- ✓ Strategically located above Metro Line 10 (Target completion in 2017)
- ✓ Close proximity to sizable shopping malls like Outlets Plaza, Chongqing Automobile Expo Centre Culture Plaza and the biggest IKEA flagship store in Western China

















# (3) Pipeline: Ying Li International Hardware and Electrical Centre ("IEC"): Phase 1 Land Acquisition Completed

- ✓ In line with Chongging government's intention to relocate medium and large size enterprise to outside CBD
- ✓ Registered interest from more than 800 prospective buyers; representing a sellable GFA of more than ~350,000 sqm
- ✓ Built-to-Order ("BTO") and low-risk model; shorter construction and sales cycle




Туре	Commercial ('Built-to-order' model)
Total Land Area Phase 1 Remaining Phases	~667,000 sqm ~199,773 sqm ~468,000 sqm
Total GFA Phase 1 GFA	~1.32 million sqm ~481,560 sqm
Target Completion Date: Phase 1 Phase 2 & 3	2016 2017-2018
Target Pre-sales Date:	4Q2015 (Phase 1)

- One-stop hardware and electrical centre that is able to cater to ~3,000 merchants
- Located at Shuangfu neighbourhood in JiangJin District, Chongqing's secondary CDB
- Well surrounded by public amenities such as hospitals, schools and other social welfare system



# Pipeline: Ying Li International Hardware and Electrical Centre ("IEC"): Phase 1 Land Acquisition Completed









## (4) Ying Li International Commercial Centre ("ICC"), Chongqing: Work in Progress

- ✓ Previously known as Ying Li Financial Street project
- ✓ Largest land parcel closest to Jiefangbei Pedestrian Street;
- ✓ Located along Chongqing Financial Street, the "Wall Street of Western China", Yuzhong Jiefangbei CBD





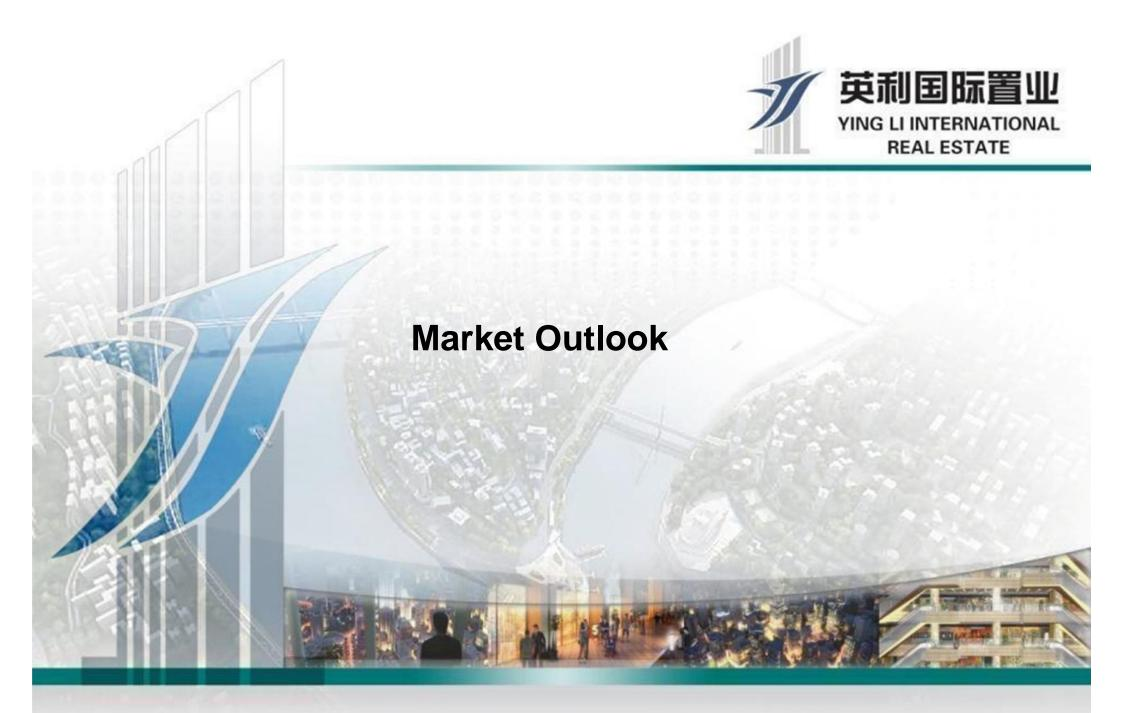


Туре	Commercial (Retail / Office / SOHO)
Land Area	~18,400 sqm
Total GFA	~300,000 sqm
Target Completion Date: Phase 1 Phase 2	2017 2019
Target Pre-sales Date: Phase 1	4Q2015



## Ying Li International Commercial Centre ("ICC"), Chongqing: Work in Progress





## Recent Easing Measures by the Central Government

### **Easing Policies**

#### Lower financing cost

- June 2015: 4.85% (0.25% points lowered)
- May 2015: 5.1% (0.25% points lowered)
- March 2015: 5.35% (0.25% points lowered)
- November 2014: 5.6% (0.4% points lowered)

### **Easing on Cooling Measures**

#### 1<sup>st</sup> time home buyers:

 Mar 2015: 20% down payment for those using housing provident fund (previously: 30%)

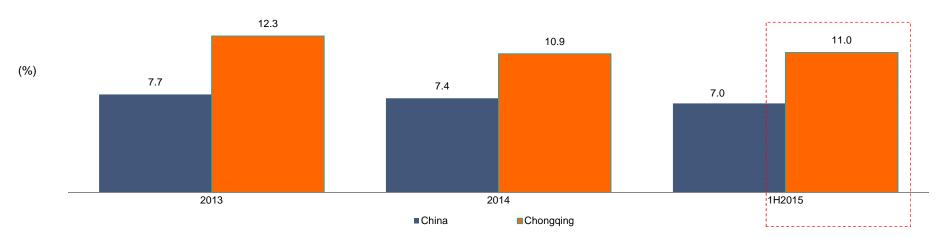
#### 2nd time home buyers

- Mar 2015: 40% down payment (previously: 60%)
- Mar 2015: 30% down payment for those using housing provident fund (unchanged)

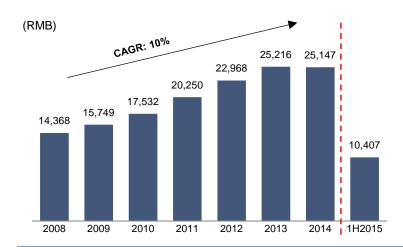


## **Market Outlook**

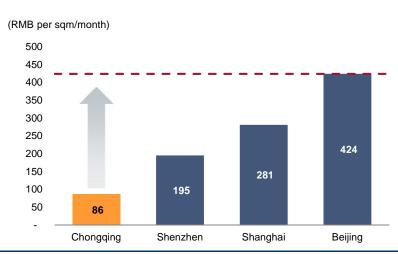
### Chongqing: One of the highest GDP growth in China



### Growing disposable income per capita



### **Grade A Office monthly rental rate**



Source: National Bureau of Statistics of China; Statistical Information of Chongqing, CBRE Q2 2015 report
\*Net Effective Rent which refers to ground floor's average effective rent of major shopping malls, taking the rent free period into account.

