

## **Ying Li International Real Estate Limited**

FY 2014 Financial Results

### Disclaimer

#### NOT FOR PUBLICATION OR DISTRIBUTION IN OR INTO THE UNITED STATES.

This document does not constitute or form part of and should not be construed as, an offer to sell or issue or the solicitation of an offer to buy or acquire securities (the Securities) of Ying Li Investment Real Estate Limited ("Ying Li") or any of its subsidiaries or affiliates in any jurisdiction or an inducement to enter into investment activity. In particular, this document and the information contained herein are not an offer of the Securities for sale in the United States and are not for publication or distribution to persons in the United States. The document is being given to you on the basis that you have confirmed your representation that you are not located or resident in the United States.

ANY INVESTMENT DECISION TO PURCHASE SECURITIES IN THE CONTEXT OF ANY PROPOSED OFFERING UNDERTAKEN IN THE FUTURE BY THE COMPANY SHOULD BE MADE ON THE BASIS OF THE FINAL TERMS AND CONDITIONS OF SUCH SECURITIES AND THE INFORMATION CONTAINED IN ANY OFFERING DOCUMENT PUBLISHED IN RELATION TO ANY SUCH OFFERING AND NOT ON THE BASIS OF THIS DOCUMENT WHICH DOES NOT CONSTITUTE OR FORM PART OF AN OFFER OR SOLICITATION OF AN OFFER TO PURCHASE OR SUBSCRIBE FOR ANY SUCH SECURITIES IN THE UNITED STATES OR ANYWHERE ELSE.

The information contained in this document has not been independently verified and no representation or warranty, expressed or implied, is made as to, and no reliance should be placed on, the information or opinions contained herein. The information set out herein may be subject to revision and may change materially. Ying Li is under no obligation to keep current the information contained in this document and any opinions expressed in it are subject to change without notice. None of Ying Li or any of its affiliates, advisers or representatives shall have any liability whatsoever for any loss whatsoever arising from any use of this document or its contents or otherwise arising in connection with this document (whether direct, indirect, consequential or other).

No part of this document, nor the fact of its distribution, should form the basis of, or be relied on in connection with, any contract or commitment or investment decision whatsoever. No representation, warranty or undertaking, express or implied, is made as to, and no reliance should be placed on, the fairness, accuracy, completeness or correctness of the information or the opinions contained herein. None of Ying Li or any of its affiliates, advisors, agents or representatives including directors, officers and employees shall have any liability whatsoever (in negligence or otherwise) for any loss howsoever arising from any use of this document or its contents or otherwise arising in connection with the document. This document is highly confidential and is being given solely for your information and for your use and may not be shared, copied, reproduced or redistributed to any other person in any manner. In particular, this document may not be taken or transmitted into the United States, Canada or Japan or distributed, directly or indirectly, in the United States (including its territories and possessions, any state of the United States and the District of Columbia), Canada or Japan.

The information in this presentation may not be forwarded or distributed to any other person and may not be reproduced in any manner whatsoever. Any forwarding, distribution or reproduction of this information in whole or in part is unauthorized.

This document contains "forward-looking statements", which include all statements other than statements of historical facts, including, without limitation, any statements preceded by, followed by or that include the words "will", "would", "aimed", "will likely result", "is likely", "are likely", "believe", "expect", "expected to", "will continue", "will achieve", "anticipate", "estimate", "estimating", "intend", "plan", "contemplate", "seek to", "seeking to", "trying to", "target", "propose to", "future", "objective", "goal", "project", "should", "can", "could", "may", "will pursue" or similar expressions or the negative thereof. Such forward-looking statements involve known and unknown risks, uncertainties and other important factors beyond Ying Li's control that could cause the actual results, performance or achievements of Ying Li to be materially different from future results, performance or achievements expressed or implied by such forward-looking statements. Neither Ying Li nor any of its affiliates, agents, advisors or representatives (including directors, officers and employees) intends or has any duty or obligation to supplement, amend, update or revise any of the forward-looking statements contained in this document.

Recipients of this presentation are required to make their own independent investigation and appraisal of the business and financial condition of Ying Li, and any tax, legal, accounting and economic considerations relevant to the situation. This document contains data sourced from and the views of independent third parties. In replicating such data in this document, Ying Li does not make any representation, whether express or implied, as to the accuracy of such data. The replication of any views in this document should not be treated as an indication that Ying Li agrees with or concurs with such views.

The information contained in this document is provided as at the date of this document and is subject to change without notice.



# **Highlights**

# 4Q 2014 versus 4Q 2013 Consolidated Statement of Comprehensive Income

(RMB '000)	4Q 2014	4Q 2013	Change %
Revenue	243,753	417,648	(41.6)
Cost of Sales	(65,696)	(292,479)	(77.5)
Gross Profit	178,057	125,169	42.3
Other income	10,335	4,163	148.3
Selling expenses	(14,867)	(15,909)	(6.5)
Administrative expenses – Normal recurring	(55,492)	(27,494)	101.8
Administrative expenses – Share based payment	(1,283)	(4,995)	(74.3)
Fair value gain on investment properties	115,425	259,592	(55.5)
Finance costs	17,573	(28,473)	n.m
Profit before income tax	249,748	312,053	n.m
Taxation	(54,155)	(84,968)	(36.3)
Profit for the period	195,593	227,085	(7.5)
Foreign currency translation differences (at nil tax)	(13,005)	17,793	n.m
Total comprehensive income for the period	182,588	244,878	(25.4)

### FY 2014 versus FY 2013 Consolidated Statement of Comprehensive Income

(RMB '000)	2014	2013	Change %
Revenue	1,030,491	638,823	61.3
Cost of Sales	(552,494)	(387,540)	42.6
Gross Profit	477,997	251,283	90.2
Other income	15,580	7,075	120.2
Selling expenses	(56,228)	(37,990)	48.0
Administrative expenses – Normal recurring	(117,120)	(90,424)	29.5
Administrative expenses – Share based payment	(11,116)	(6,234)	78.3
Fair value gain on investment properties	115,425	259,592	(55.5)
Finance costs	(68,494)	(91,018)	(24.7)
Profit before income tax	356,043	292,284	21.8
Taxation	(102,423)	(87,125)	17.6
Profit for the period	253,620	205,159	23.6
Foreign currency translation differences (at nil tax)	(20,575)	56,490	n.M
Total comprehensive income for the period	233,046	261,649	(10.9)

# Statement of financial position

(RMB '000)	As at 31 Dec 2014	As at 31 Dec 2013
Non-current assets		
Property, plant and equipment	58,992	8,748
Investment properties	3,968,486	3,837,685
Available-for-Sale Financial Assets	500,000	
Prepayment	1,060	208
Total non-current assets	4,528,538	3,846,641
Current assets		
Development properties	3,694,206	3,241,928
Trade and other receivables	319,109	177,245
Cash and cash equivalents	965,136	727,132
Total current assets	4,978,451	4,146,305
Total assets	9,506,989	7,992,946
Non-current liabilities		
Deferred taxation	570,462	483,593
Borrowing – Secured	1,058,750	814,375
Total non-current liabilities	1,629,212	1,297,968
Current liabilities		
Trade and other payables	645,496	1,159,083
Provision for taxation	89,948	95,641
Other borrowings – unsecured	-	96,112
Borrowings – secured	2,085,742	1,892,344
Total current liabilities	2,821,186	3,243,180
Total liabilities	4,450,398	4,541,148
Capital and reserves	5,002,023	3,396,830
Non-controlling interest	54,568	54,968
Total equity	5,056,591	3,451,798

### Financial Ratio and Key Milestones

#### **Financial Ratio**

	FY2014	FY2013	% Change
EPS (RMB per share)	0.111	0.095	16.8
Annualised ROE (%)	0.05	0.06	(16.7)
NAV (RMB per share)	1.96	1.57	24.8

#### **Key Milestones**

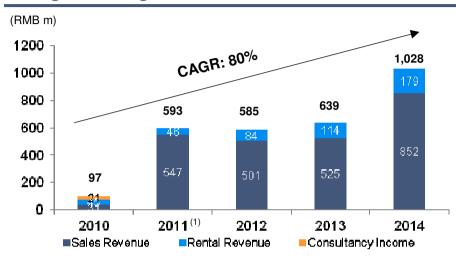
- Issuance and allotment of 381,000,000 Subscription Shares to Everbright Hero Limited, a nominee of Everbright Hero Holdings Limited
- Issuance of S\$165,000,000 in aggregate principle amount of Tranche 1 Perpetual Convertible Securities and S\$20,000,000 in aggregate principle amount of Tranche 2 Perpetual Convertible Securities to Everbright Hero Mauritius Limited, the nominee of Everbright Hero Holdings Limited
- Completed construction of Ying Li International Plaza Tower Block 1 & 2 and handover remains on track
- Commenced 1<sup>st</sup> batch of pre-sales for San Ya Wan Phase 2 in early October 2014
- Made the first investment outside of Chongqing through its investment in Shanghai Zhao Li Partnership (Beijing Tongzhou Project)



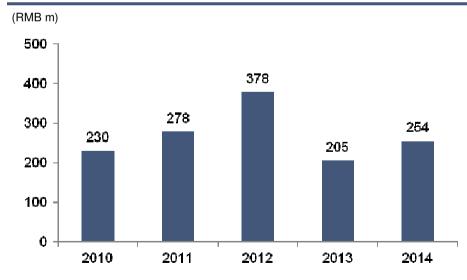
# **Financial Highlights**

### **Financial Highlights**

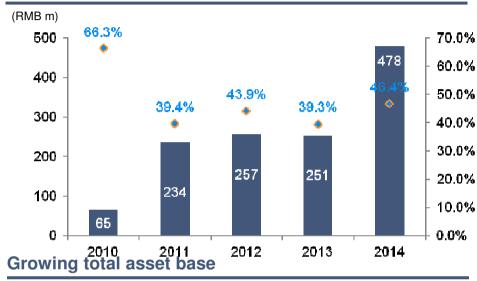
#### Strong revenue growth

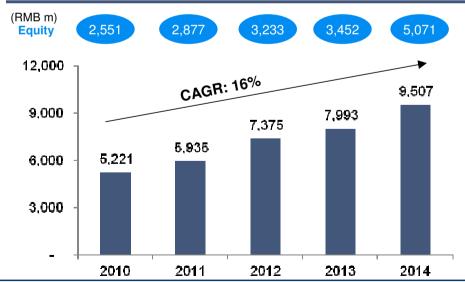


#### Net profit after tax



#### **Gross profit and gross profit margin**





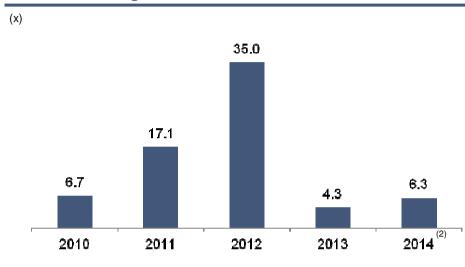
Source: Company financials.

<sup>(1)</sup> Significant increase in 2011 revenue mainly due to the recognition of sales in Ying Li International Financial Centre and San Ya Wan Phase 1A, as well as the sale of investment properties units in New York New York, Bashu Cambridge and San Ya Wan Phase 1.

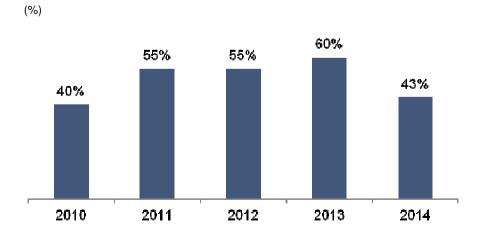
### **Financial Highlights**



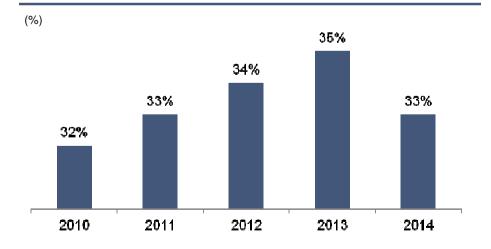
#### Interest coverage<sup>(1,3)</sup>



#### Net debt to total equity



Total debt to total assets



Source: Company financials.

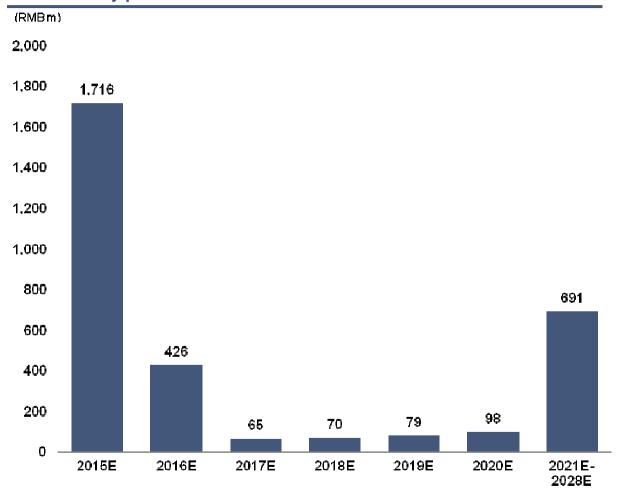
EBITDA derived from the summation of profit for the period (after tax), minority interest, depreciation and amortisation, tax and interest expense.

Derived using total debt as at 31 December 2014 and LTM EBITDA.

Derived using LTM EBITDA and LTM Interest Expenses.

### **Debt Maturity Profile**

#### **Debt maturity profile as of 31 December 2014**<sup>(1)</sup>



#### Funding mix as of 31 December 2014<sup>(1)</sup>



#### Key debt metrics as of 31 December 2014<sup>(1)</sup>

- Total outstanding debt is RMB3.1bn
- 33.0% LTV<sup>(2)</sup>
- Weighted average cost of debt: 7.34% per annum
- RMB 965.1m in cash and cash equivalents
- Company currently does not pay dividends, given it is in its growth phase

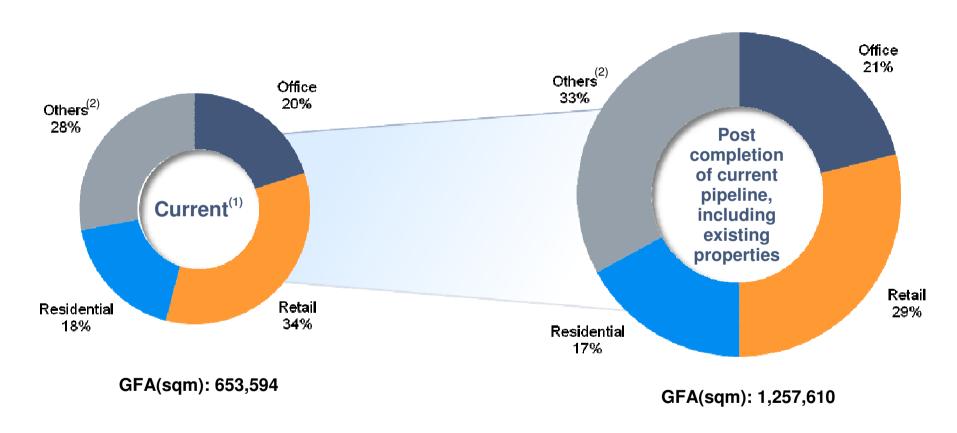
<sup>(1)</sup> Exchange rates of RMB 4.8314 : S\$1 and RMB 6.1504 : US\$1 were used in to convert all non RMB denominated loans into RMB.

<sup>(2)</sup> LTV calculated as total loans drawn as of 31 December 2014 divided by total asset value as of 31 December 2014.



# **Operational Review**

### **Diversified Portfolio**



#### Diversified portfolio will enable to be more resilient to different cyclical changes

Source: Company information.

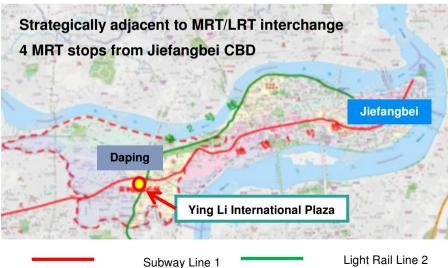
Note: 2010 property sales include a one-off consultancy income of RMB 21mn.

(1) As of 31 December 2014, consists of properties currently held as investment properties.

(2) Others are mainly car parks.

### Project pipeline - Ying Li International Plaza





- Located right in the centre of Daping; the most densely populated area in Yuzhong district, the mall is at the intersection of two major roads and easily accessible with a comprehensive public transport network such as the Subway Line 1 and Light Rail Line 2
- The 9-storey family and lifestyle themed mall beside offering a diverse and vibrant choices of retail, F&B, lifestyle and entertainment outlets also has quality residential apartments, SOHO and Grade A offices
- Benefits from a large catchment of 400,000 population as well as working professionals in the upcoming Yuzhong District Headquarters Economic Zone

#### **Key property statistics**

Land area	28,226 sqm
Gross floor area - Residential / SOHO - Office - Retail mall - Car park and others	<b>409,141 sqm</b> - 116,445 sqm - 78,695 sqm - 100,524 sqm - 113,477 sqm
Expected Handover	FY2015 in phases

#### Ying Li International Plaza development summary (1)

	Туре	Launch / Opening date	Handover	% Units Sold
Tower 1	Office	May 13	67% handed over	47.3%
Tower 2	SOHO	Sep 12	89% handed over	95.9%
Tower 3	Residential	Jul 12	97% handed over	99.2%
Tower 4	Residential	Mar 12	000/ bandad ayar	100.0%
Tower 5	Residential	Dec 11	98% handed over	100.0%
Podium	Retail mall	20 Dec 13	71% contracted leas	se + 1% LOI


### Project pipeline - Ying Li International Plaza

#### **Development Progress**









\*Pictures taken in November 2014

- Handed over 98% of 976 of the residential units in Tower 3, 4 & 5 of the Ying Li International Plaza project
- Construction completed for Tower Block 1 & 2 and handover remains on track

### **International Financial Center (IFC)**







- Strategically located in the heart of the Jiefangbei area,
   Ying Li International Financial Centre ("IFC") is an integrated development with a shopping mall and Grade A office building
- As at 31 December 2014, sold 95% of office space allocated for sale<sup>(1)</sup> and achieved 95.2% occupancy rate

### **Key property statistics**

39%
76%
92% (RMB979m)
95.2%

Retail mall – Total GFA: 49,873sqm	
Opening date	Dec 11
Contracted occupancy at opening	80%
Contracted occupancy (as at 31 Dec 14)	97%

### Diversified and high quality tenant base

#### Selected office tenants









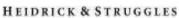












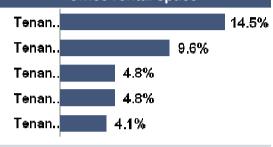




Hong Kong Financial Secretary Incorporated



### Top 5 tenants account for 37.8% of office rental space



WALE<sup>(1)</sup>: 2.52 yearsOccupancy<sup>(1)</sup>: 95.2%

#### Selected retail tenants











































SAMSUNG













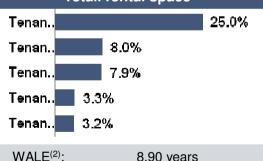








### Top 5 tenants account for 47.3% of retail rental space



WALE<sup>(2)</sup>: 8.90 years

Occupancy<sup>(2)</sup>: 97.0%

- (1) Weighted average lease expiry and occupancy of leased office area as of 31 December 2014.
- 2) Weighted average lease expiry and occupancy of three developments (Future International, Ying Li International Financial Centre and Ying Li International Plaza mall) with leased retail areas as of 31 December 2014.



### **Business and Market Outlook**

### Project pipeline - San Ya Wan Phase 2



Automobile Expo Centre San Ya Wan Sincere 协信

Cuntan Bonded
Port

- San Ya Wan Phase 2 project is strategically located in the Yubei district, Chongqing
  - Near to Lianglu Cuntan Bonded Port, Western China's only dual functional tax-free bonded port
  - 15 minutes from Jiangbei International and Domestic Airport via light rail or highway
  - 20 minutes to core CBD area
- Guided by the Singapore city planning concept, SYW's design aimed at creating a garden-like residential community
- Focusing on the development of quality apartment and well-supported surrounding amenities, SYW targets at the emerging middle class clientele pursuing higher quality city living standard

Project Description	
Туре	Residential
Land Area (approx)	73,300 sqm
Total GFA (approx)	307,000 sqm
Expected Handover	2015/16



Completed Residential Projects

### Project pipeline - San Ya Wan Phase 2

#### **Development Progress**







- 12 blocks of residential townhouses units have achieved structural completion. Façade construction work completed for 4 blocks of residential townhouses units.
- Commenced 1<sup>st</sup> batch of pre-sales in early October 2014
- Construction progressing smoothly and completion of project expected to be in stages in 2015 and 2016

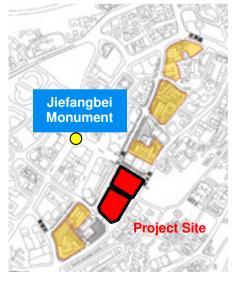
<sup>\*</sup>Pictures taken in November 2014

### Project pipeline - Ying Li Financial Street Project

#### **Chongqing Financial Street**







- Chongqing Financial
  Street ("CQFS")
  comprises 7 land
  parcels for mixed-use
  development with
  office, retail and hotel
  components. Ying Li
  secured 2 prime plots
- Chongqing Municipal Government has earmarked RMB 15 billion to develop CQFS into the "Wall Street" of Western China

**Ying Li Financial Street Project** 



- Strategically located along Chongqing Financial Street in Yuzhong Jiefangbei CBD
- Ying Li's Financial Street Project is the largest project land plot closest to the Jiefangbei Pedestrian Street with exposure to main roads

Project Description	
Туре	Commercial (Office, Retail, etc)
Land area	17,000 sqm
Total GFA (approx)	297,000 sqm
Expected Handover	2017/19 (two phases)

### Project pipeline - Ying Li Financial Street Project

#### **Development Progress**







- Construction of tower block reached 12th storey of 44
- Construction of retail podiums reached 9th storey of 9
- Completion of project expected to be in stages from 2017

<sup>\*</sup>Pictures taken in October 2014

### New Project: Beijing Tongzhou (Announced on 31 December 2014)

#### **Transaction Overview**

- The Company will invest RMB559 million in Shanghai Zhao Li Partnership by way of subscription of a limited partnership interest.
- The objective of the investment in the Zhao Li Partnership is to utilize the capital contributions from the Zhao Li General Partner and the Zhao Li Limited Partnership Interest Investors to subscribe for a limited partnership interest in Shanghai Sheng Ke Investment Centre LLP.
- The Sheng Ke Partnership will in turn utilise the subscription funds from its limited and general partners to invest and participate in the Beijing Tongzhou Project

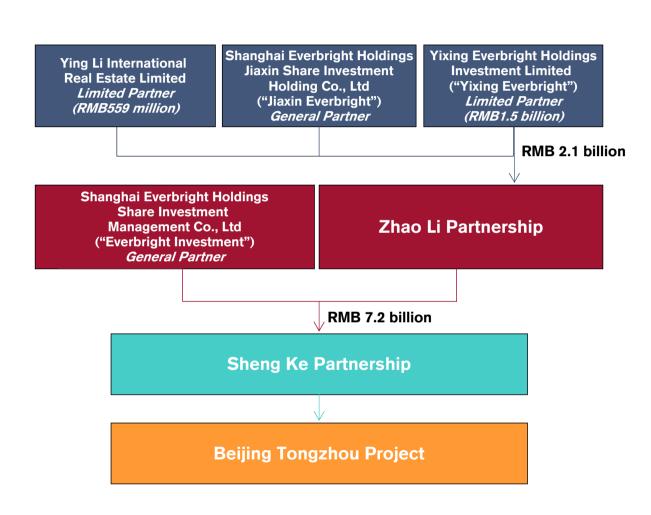
#### **Transaction Rationale**

- Beijing Tongzhou project's strategic location will benefit from the unification of Beijing and Tianjin with Hebei province
- Participation in project of such influence and scale at a prime location in Beijing, serves as a crucial milestone for the Group penetrating into first-tier cities in China
- Allows the Group to participate in Beijing Tongzhou project without having to consolidate the initial huge debt liability of the project company
- The Group has a call option at that it can choose to exercise when the project is more mature, allowing it to acquire higher stake in the project with minimal investment at the beginning

<sup>\*</sup> Source: China Everbright Group

### Project pipeline: Beijing Tongzhou Project

#### **Shareholder Structure of the Project**



### Project pipeline: Beijing Tongzhou Project





- Beijing Tongzhou Project has been incorporated in the government's 12<sup>th</sup> five-year plan
- First project in Beijing that combines the mass rapid transit, round island underground tunnel, underground retail in one single location
- Consist of super high-rise premium residential units, office buildings and retail malls

Project Description	
Туре	Mix-development -Residential -Office -Retail
Land area	57,166 sqm
Total GFA (approx)	750,000 sqm
Expected kick-start of project	Phase 1 (Residential): 2014 Phase 2 & 3 (Office and Retail): 2015
Expected Presale	2Q2015 (Residential)

Note: M6 and R1 are metro stations

### Project pipeline: Beijing Tongzhou Project

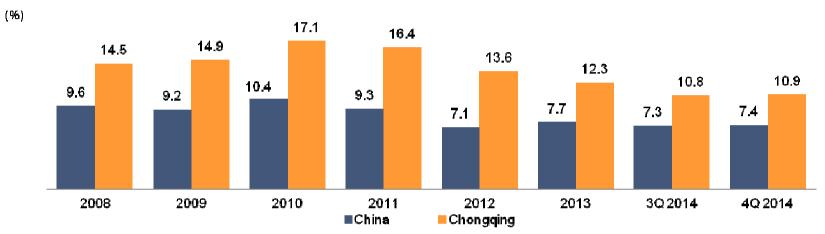


#### **Beijing Tongzhou District**

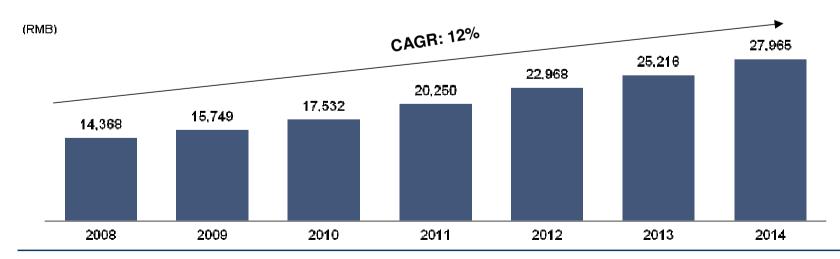
- Beijing Tongzhou is known as the Eastern gateway to Beijing, China's capital city
- Tongzhou District will be the key focal area of development in future
- Downtown Tongzhou earmarked to redevelop into a CBD district with emphasis on consumer retail
- Entire district covers an area of 906 sqkm and has a population of 1.18 million¹
- Home to Universal Studios, Renmin University of China, and an international healthcare and wellness city
- 18 km from Beijing's CBD; 16 km from Beijing Capital International Airport

### **Market Outlook**

#### One of the highest GDP growth in China



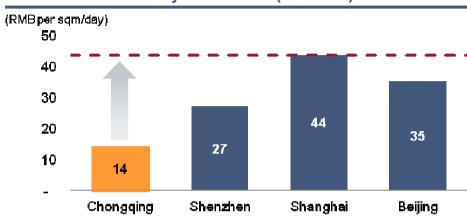
#### Growing disposable income per capita



Source: Chongqing Statistics Bureau.

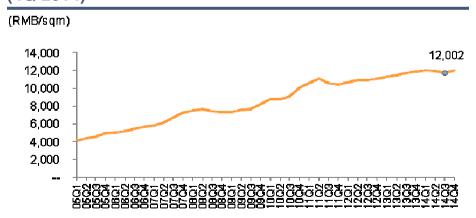
### **Market Outlook**

#### Prime Retail monthly rental rate (4Q 2014)



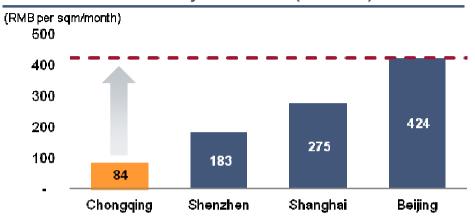
Source: CBRE

### Marginal increase in high-end residential prices (4Q 2014)



Source: Jones Lang LaSalle, DTZ

#### Grade A Office monthly rental rate (4Q 2014)



Source: CBRE

- According to the latest figures released by the Chongqing Statistics Bureau and the National Bureau of Statistics, Chongqing's economy achieved a nominal GDP of RMB 1,426.5 billion, an increase of 10.9% year-on-year ("y-o-y") and 3.5 percentage points higher than the national average level of 7.4%. Total retail sales increased by 13.0% y-o-y to RMB 509.6 billion
- Given that the Group focuses on development of integrated properties in Chongqing, particularly in the Yuzhong district, the Group believes it will continue to benefit from the strong fundamentals and rapid urbanisation of Chongqing.
- Barring any unforeseen circumstances, the Directors expect the Group to remain profitable in FY2015.

#### Note:

<sup>(1)</sup> Investment grade office includes grade A and high-quality Grade B office buildings.

