

**1Q 2013 Results Presentation** 

#### Disclaimer

This presentation may contain forward-looking statements that involve known and unknown risks, uncertainties, assumptions and other factors which may cause the actual results, performance or achievements of Ying Li or the Group, or industry results, to be materially different from any future results, performance or achievements expressed or implied by such forward-looking statements. Among the factors include but not limited to the Group's business and operating strategies, general industry and economic conditions, cost of capital and capital availability, competitive conditions, interest rate trends, availability of real estate properties, shift in customers demand, changes in operating expenses, environment risks, foreign exchange rates, government policies changes and the continued availability of financing in the amounts and the term necessary to support future business activities.

Ying Li expressly disclaims any obligation or undertaking to release publicly any updates or revisions to any forward-looking statement contained herein to reflect any changes in Ying Li's of the Group's expectations with regard thereto or any changes in events, conditions or circumstances on which any such statement is based, subject to compliance with all applicable laws and regulation and/or the rules of SGX-ST and/or any other regulatory or supervisory body.

Industry data, graphical representation and other information relating to the PRC, Chongqing and the property industry contained in this presentation have been compiled from various publicly available official and non-official sources generally believed to be reliable but not guaranteed. While Ying Li or the Group has taken reasonable steps to ensure that the information is extracted accurately and in its proper context, Ying Li or the Group advised no assurance as to the accuracy or completeness of such included information and should not be unduly relied upon.

This presentation may include pictures of artist's impressions on certain property projects and should not be perceive as the actual representative of the developed or to be developed properties.

The past performance of Ying Li is not necessarily indicative of the future performance of Ying Li.

## Agenda

- 1. Financial Results
- 2. Business Updates
- 3. Appendix



## **Financial Results**



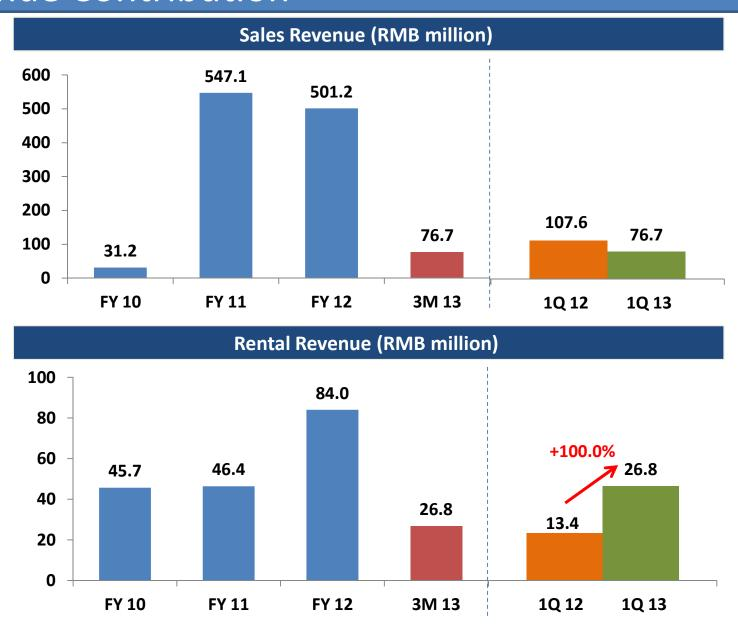


## 1Q 2013 – Consolidated Income Statement

	1Q 2013 (RMB'000)	1Q 2012 (RMB'000)	% CHANGE
Revenue	103,534	121,021	(14.4%)
Sales of Properties	76,727	107,615	(28.7%)
Rental Income	26,807	13,406	100.0%
Gross Profit	60,692	50,512	20.2%
Gross Profit Margin	58.6%	40.9%	+17.7pp
Other Income	640	761	(15.9%)
Selling Expenses	(8,223)	(9,899)	(16.9%)
Administrative Expenses	(22,089)	(24,624)	(10.3%)
Finance Costs *	20,894	(8,022)	160.5%
Profit Before tax	10,126	8,728	16.0%
Income Tax	(2,554)	(5,111)	(50.0%)
Net Profit After tax	7,572	3,617	109.3%

<sup>\*</sup> Higher interest expense due to accounting treatment. Prior to the completion of IFC project, most of the interest was capitalized. Now that the construction of the IFC is complete, all the interest is expenses to profit & loss

## **Revenue Contribution**



#### Note – Consolidated Income Statement

#### Revenue

#### **Sale of Properties**

- Fewer properties were available for sale as the bulk of our completed projects were sold and recognised in prior periods.
- Revenue has not been recognised from the Ying Li International Plaza project as it has not been completed.

#### **Rental Income**

Increased due to higher contribution from IFC mall and office

#### **Gross Profit Margin**

 Increase by 16.8 percentage points to 58.6% was boosted by the gross profit from the rental income segment and write-back of over provisions for Land Value Added Tax

	1Q 2013 (RMB'000)	Gross Profit Margin	1Q 2012 (RMB'000)	Gross Profit Margin
Sale of Properties	38,666	50.4%	40,771	37.9%
Rental Income	22,026	82.2%	9,940	73.1%
<b>Gross Profit</b>	60,692	58.6%	50,711	41.8%



### 1Q 2013 – Statement of Financial Position

(RMB'000)	31 Mar 13	31 Dec 12
Total Assets	7,652,573	7,375,119
Total Liabilities	4,441,490	4,141,761
Total Equity	3,211,083	3,233,358
Cash and Cash Equivalents	740,835	758,974
Net Gearing Ratio	49.5%	54.5%
<b>Total Debts to Total Asset</b>	30.4%	34.2%

- Increase in Total Assets by RMB277.5 million to RM7,652.6 million mainly due to increase in
  - Investment and development cost of Ying Li International Plaza and Chongqing Financial Street
     Project
  - ii. Trade and other receivables from the sale of IFC office units and Ying Li International Plaza units
- Increase in Total Liabilities by RMB321.2 million to RMB3,379.0 million mainly due to draw down of borrowings for Ying Li International Plaza construction cost, increase in trade and other payables as well as provisions for taxation
- 类利国际重业 VING LE INTERNATIONAL EIAL DITATE

• Decrease in Total Equity by RMB22.3 million to RMB3,211.1 million due to removal of the convertible bond equity reserve after the redemption of the bond in March 2013

# **Business Updates**

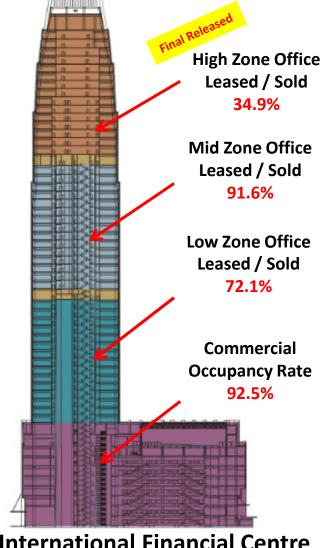




## Business Updates – Ying Li IFC Office

#### Ying Li IFC Office

- Leasing activities continue to progress smoothly.
  - > New tenants include:
    - Samsung (China) Investment
    - **Ove Arup & Partners Consulting**
    - **Chongqing Yuzhong Xing Sheng Jin (Holdings)**
    - **Chongging Hua Qiu Investment Advisory**
  - > Existing tenants include:
    - DBS bank,
    - **OCBC** bank
    - **Deloitte & Touche**
    - Capitaland
    - **CBRE**
    - **JCDecaux**
    - **NYK Logistics**
    - Yum! Brands (KFC)
    - **Taikang Insurance**
    - **Chongging Departmental Store**
    - HK Baite (Group) Electronic Co. Ltd





(Office & Commercial, car parks)

Total leasable GFA =  $142.499 \text{ m}^2$ 



## Business Updates – Ying Li IFC Mall

#### **Ying Li IFC Retail Mall**

- New tenants:
  - > BLK Market
    - A leading China multi-brand collection store that brings together shoes from well-known Europe and United States fashion houses
  - ➤ New Century Boutique Supermarket (新世纪精品超市)
    - Well-known and popular Chongqing departmental store and supermarket chain
  - ➤ <u>INJOY (璀璨)</u>
    - Hong Kong themed restaurant that served a fusion of Chinese and Western cuisine
  - ▶ Victoria Gateway Hong Kong Café (维港汇港式茶餐厅)
    - A modern Hong Kong style café chain
  - ➤ Heaven Grass (圣草)
    - Modern traditional Chinese herbs retailer that specializes in the sale of premium quality
      - **Tibetan Cordyceps**



## Business Updates – Ying Li International Plaza

#### **Ying Li International Plaza Construction Progress**





## Business Updates – Ying Li International Plaza (cont.)

#### **Ying Li International Plaza Construction Progress**





\*Photos as at May 2013

Ying Li Int'l Plaza (as at May 13)	<b>Construction Progress</b>	Total Floors
Block 1	46 <sup>th</sup> Floor	50
Block 2	Structure Completed	46
Block 3	Structure Completed	38
Block 4	Structure Completed	44
Block 5	Structure Completed	44



## Business Updates – Ying Li International Plaza (cont.)

Targeted to open in 4Q 2013



**Ying Li International Plaza Mall** 

(Commercial)
Total leasable GFA = 98,439 m<sup>2</sup>

**Contracted Leased Rate = 56.15%** 


#### Ying Li International Plaza Retail Mall



\*Photos as at May 2013

- Construction progressing smoothly at Ying Li International Plaza retail mall
- Active ongoing leasing activities
- Expected to soft launch the retail mall by end of the year

## Business Updates – Ying Li International Plaza (cont.)



Phase	Launched Period
Phase 1	27 Dec 2011
Phase 2	25 Mar 2012
Phase 3	29 Jul 2012
Phase 4 + 4.1 + 4.2	From 30 Sep 2012 onwards

## Business Updates – San Ya Wan Phase 2

#### San Ya Wan Phase 2







- Ongoing earthwork at San Ya Wan Phase 2 is progressing smoothly
- Started on project design and expect to complete the project in stages in 2015 to 2016

## Business Updates – Chongqing Financial Street Project

#### **Chongqing Financial Street Project**







- Ongoing earthwork progressing smoothly at Chongqing Financial Street Project
- Completion of project expected to be in stages from 2015 to 2016

## **Thank You**

#### For further information, please contact:

#### Mr. Ronald Ng

Manager, Investor Relations

Tel: (65) 6334 9056

Email: <a href="mailto:ronald.ngyz@yingligj.com">ronald.ngyz@yingligj.com</a>





Please visit our website at www.yingligj.com for more information.

# **Appendix**





## Chongqing Economic indicators

#### **Chongqing 1Q 2013 Economic Indicators**

Indicators	Unit	Value	Change y-o-y (%)
GDP	RMB billion	272.59	12.5%
Industrial Output	RMB billion	320.98	14.5%
Fixed Asset Investment	RMB billion	169.48	20.9%
Foreign Direct Investment (FDI)	US\$ billion	2.13	20.6%
Retail Sales	RMB billion	104.40	13.3%
Urban Household Annual Disposable Income per capita	RMB	7,172	6.9%
Consumer Price Index		102.70	2.7

Source: Chongqing Statistical Bureau

- Chongqing's FDI reached an record high for the quarter to US\$2.13 billion, ranking first in Western China
- Chongqing's total import and export value reached US\$11.5billion in the first quarter of 2013, up 28.1% y-o-y, 14.7 percent higher than China growth rate
- Chongqing's retail sales continue its robust growth rate reaching RMB 104.40 billion, an increase of 13.3% y-o-y

## Chongqing's Property Landscape

#### Chongqing's Property Landscape for 1Q 2013

- Chongqing Grade A office rental rate increased 1.03% y-o-y to RMB 95.01 per sq.m per month ^
- Yuzhong district Grade A office rental rate stands at RMB 98.43 per sq.m per month ^
- Upgrading demand and expansion from both domestic companies and MNCs drove down market vacancy rate by 1.1 percentage points to 27.0% \*
- Average prices for luxury apartments dropped 4.8% q-o-q to RMB12,338 per sq.m due to shifts in product offerings \*
- Prime retail market average ground floor rental rate decreased 4.9% q-o-q to RMB 23.2 per sq.m per day \*
- Overall vacancy rate was down 1.5 percentage points to 5.1% with demand coming mainly from new entrants and the expansion of existing fast fashion brands \*

\* Source: CBRE Research

Source: DTZ Research